

# LA MONDIALE

# FULL YEAR 2021 EARNINGS

### Full Year 2021 Earnings - Group overview

€11.4bn Gross Written Premiums (+22% /2020)

✓ Strong profitable growth of the portfolio on all the business lines

€2.2bn Unit Linked Net Inflows (+54% /2020)

✓ Net inflows well above target and steering reserves towards Unit Linked

€273m Net Result (+19% /2020)

√ Solid performance and resilient balance sheet

SGAM Solvency ratio at **218**% (+38pts /2020) (La Mondiale Solvency ratio at **262**% (+67pts /2020))

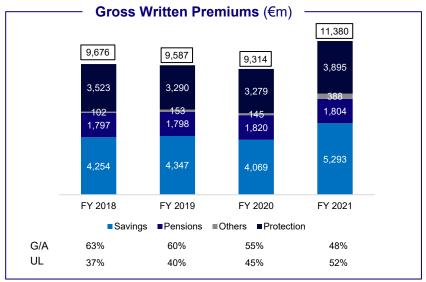
√ Robust and comfortable Solvency position

S&P rating 'A', Stable outlook

✓ Resilient model as emphasized by the S&P upgrade

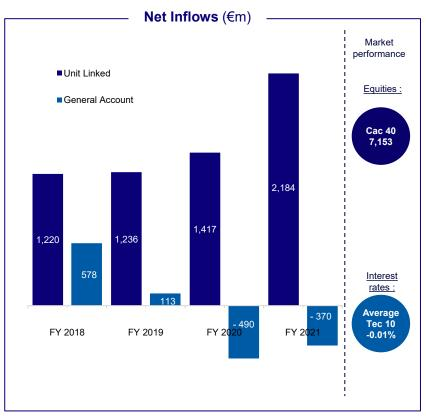


### FY21 – Business overview



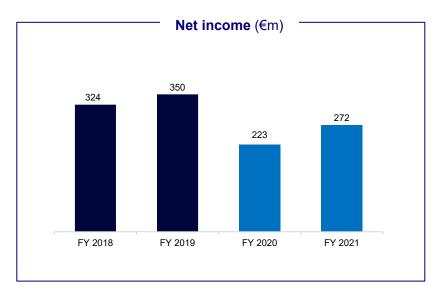


- ✓ Record-breaking net inflows for UL, still under control for GA
- Strong shift from GA towards UL for in force contracts





#### FY21 - Net income





Net income up 19% from 2020, with record contribution from Savings and Pensions

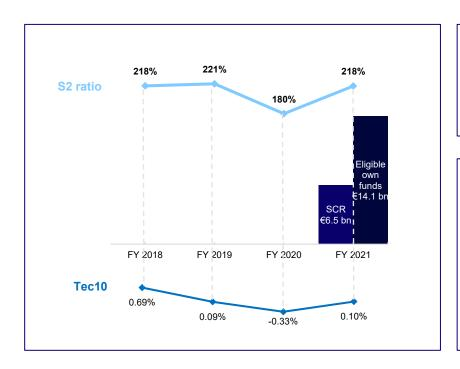
#### Significant financial production taking advantage of bull markets :

- ✓ All the production above target has been used to strengthen the balance sheet, with a maximum discount rate at 2.75%
- ✓ Representing an equivalent decrease of 9bps of the guaranteed rates
- Including all effects, the minimum guaranteed rate stands at 0.36% from an accounting point of view

Organic capital generation of €300m (net income + mutual certificates) offset by OCI reserve



### FY21 - Solvency



#### +38pts SGAM Solvency Ratio Increase

- ✓ Positive effect of financial markets
- Positive impact of the supplementary pension contracts transformation

#### "A" stable outlook - A strong recognition by S&P of the robustness of AG2RLM model

- Rating upgraded on March 25, 2021
- S&P pointed out:
  - The financial strength of the Sgam
  - Its leading market positions in France
  - Stabilization of fundamentals
  - Control of net General Account inflows
  - The continued decrease of guaranteed rates

  - The transformation of Madelin contracts (pension contracts) by end of 2021



### 2022 Outlook

#### **Appointment of Bruno Angles**

- ✓ Joined the Group Management Committee of AG2R LA MONDIALE on May 5, 2021, as Deputy Chief Executive Officer
- Appointed Chief Executive Officer of AG2R LA MONDIALE in succession to André Renaudin on November 26, 2021. This appointment will take effect on May 1, 2022, after clearance from the relevant authority (ACPR)

#### Capital management initiatives and investors' relations

- ✓ €106m of residual debts, which would have been called by 2026 due to the end of the grandfathering clause, may be called during 2022
- Transfer of subordinated debts listing to Euronext Growth in order to keep a stable financial reporting framework and financial operational excellence
- These changes would have no impact on the financial strength of the Group, nor on its debt instruments, nor on the quality and frequency of reporting to investors

### New supplementary pension framework (FRPS – "French pension funds")

- Regulatory framework better suited to long-term commitments such as retirement has been introduced in France
- ✓ In this regulatory framework, the pillar 1 solvency requirements are not assessed under the Solvency 2 standard, but under "Solvency 1-like" rules thus reducing the capital charge
- ✓ AG2RLM in discussion with the regulator for implementation at the end of 2022
- ✓ Positive impact on the Solvency expected as of 2022

#### **Operational excellence**

- ✓ Decrease of the expense ratio in all business lines (retirement, savings and protection & health insurance)
- ✓ Accrued cost control
- ✓ Increase of digital and automated acts



#### Ukrainian crisis

Since the beginning of the crisis, the Group has been monitoring closely the potential impacts. So far, no significant impact is to be reported

#### **Operational Business Continuity Plan**

- Group Management Committee and key relevant functions monitor the potential consequences on the activity and the associated risks and participate to market discussions
  - > Cyber threat monitoring
  - Investments monitoring to assess the impact of sanctions against Russia, increase of commodities prices and financial instability
  - Compliance monitoring related to sanctions (e.g. freezing of assets)
  - Lapses and switches are also closely checked

#### Technical risk and insurance activity

- √ Group has no related development or activity, neither in Russia nor in Ukraine
- On savings and pensions, a reinforced follow-up on GA/UL switches and redemptions has been set up, without detection of significant movements or trends to date
- On protection and health insurance, no direct impact on our claims experience is currently detected

#### Market risk

- The General Account investment exposure at EoY21 was extremely limited:
  - No direct investment
  - ➤ €1m of indirect investment through diversification funds
- Equity porfolio hedging partially offsets the decline in value of the portfolio
- No client came up in our portfolio when searching for individuals subject to the new US/European embargoes/sanctions

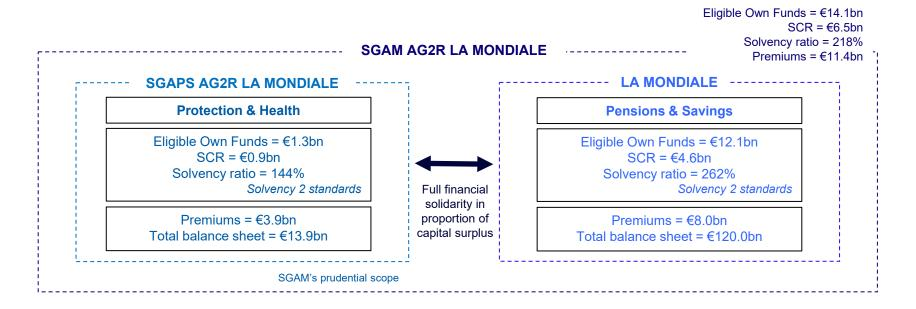


### **Table of contents**

- 1. Profitable growth & strong performance
- 2. Prudent investment strategy
- 3. Robust solvency position & capital management
- 4. Appendix



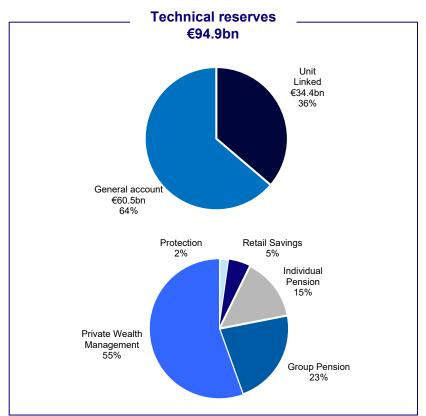
### Group structure



- A mutual life insurance company is a company with no shareholders, i.e. results go directly into equity
- All securities issued since 2016 have a dual trigger on both the SGAM and La Mondiale solvency ratios (see details p.31 / p.42)



### La Mondiale - Key business figures

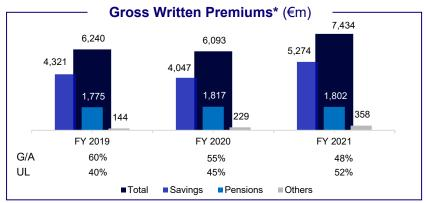


**Strong performance of the key business indicators**, maintained at a strong level in line with the Group's strategy:

- Steer and limit gross inflows on the general account
- Maintain a competitive market position
- Maximize the unit linked inflows

36% of La Mondiale's liabilities made of UL (+4pts vs FY 2020): c.9pts above the market average

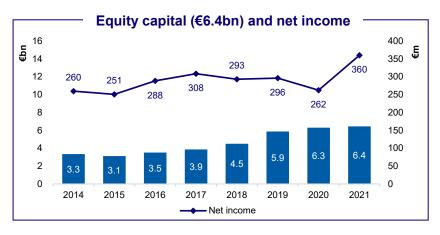
38% pensions / 60% savings: natural hedge between liabilities

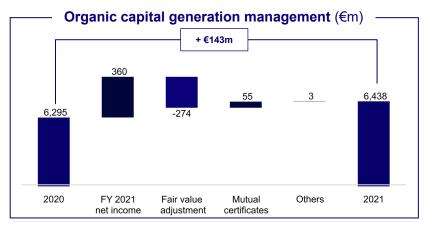




(\*) Excluding internal reinsurance

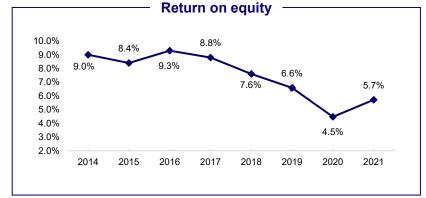
### Strong performance in line with our strategy





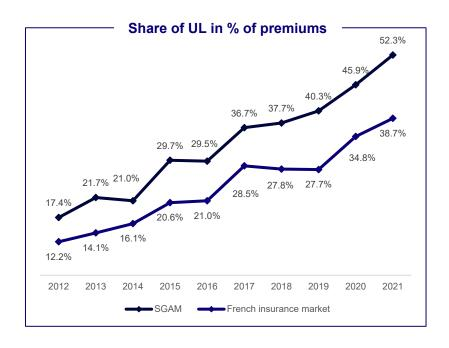
La Mondiale: €6.4bn of IFRS own funds (+2,3% compared to FY 2020)

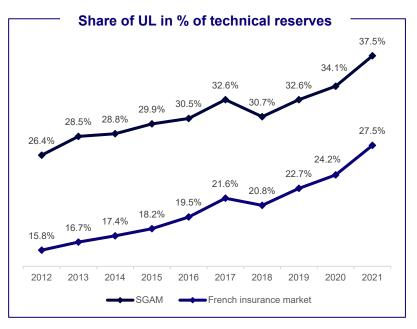
- ✓ Results directly contribute to equity, hence driving growth in equity
- ✓ No dividend distribution given our mutual nature
- ✓ Strong growth in mutual certificates (+€55m) : €318m outstandings at EoY21, i.e. Tier 1 capital representing almost 5pts of solvency





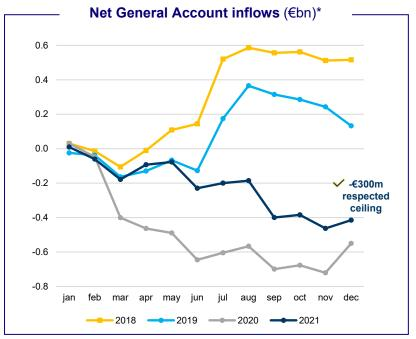
### A Unit Linked rate well above the market, for both premiums and reserves

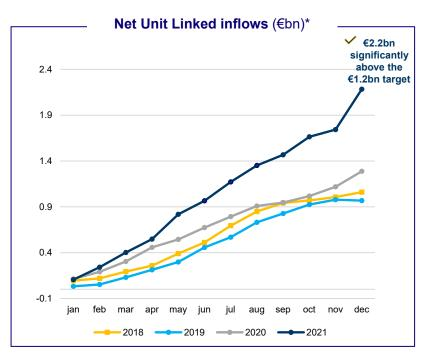






# FY 2021: negative net outflows on the GA and historical record net inflows on UL





Measures have been taken to monitor the volume in GA while keeping good momentum on UL net inflows: levels of UL net inflows are higher than ever, while GA's levels keep on decreasing



<sup>\*:</sup> French Gaap

### Reduction of guarantees and strong management buffers

### 0% before fees

#### Negative guaranteed rate on new business since November 2017

- ✓ Actual guarantee at about -80bps
- ✓ Buffer of 154bps (difference between fixed income investment yield and average new business guaranteed rate)

#### - 5 bps

#### Continuous decrease of the average guaranteed rate

- ✓ FY 2021 average guaranteed rate on the Inforce = 0.53%
- Additional decreases of the average guaranteed rate: accounting decrease of 9cts (prudential reserve) and BoY22 decrease of 8cts (supplementary pension contracts transformation)
- ✓ Buffer of 182bps (difference between asset yield and average guaranteed rate)

#### 1.41%

#### **Discretionary profit-sharing**

✓ Follows the decrease of the asset yield

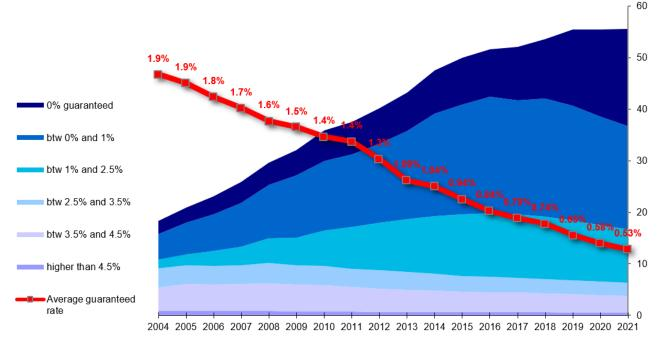
#### €2.3bn

#### **Profit-Sharing Reserve (PSR)**

- ✓ Represents more than 4.1% of technical reserves
- ✓ Considered as hard equity by S&P's



### Continuous reduction of guaranteed rates



	SGAM	CNP	AXA	Generali	Groupama
Inforce guaranteed rate	0.53%	0.13%	1.40%	1.15%	0.90%
New business guaranteed rate	<b>0</b> % before fees	0.01%	0.20%	0.06%	0.00%

Portion of liabilities with a gross guaranteed rate above 3.5% decreased from 35% in 2003 to 7% in 2021

Average guaranteed rate decreased from 0.58% in 2020 to **0.53% in 2021** 

Inforce guaranteed rate lower than peers

A reinforcement of €400m and €200m had been made in 2019 and 2021 to provision annuities with a technical rate above 2.75%, corresponding to an additional impact of

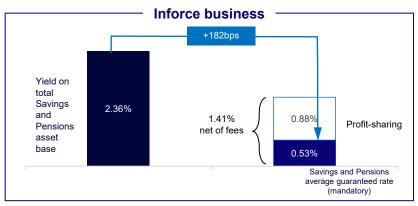
⇒ -9bps on the accounting average technical rate

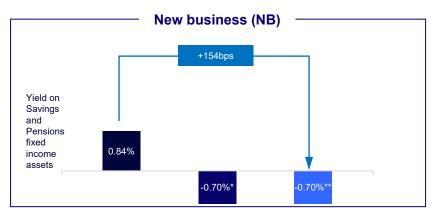
Pension contracts transformation at early 2022

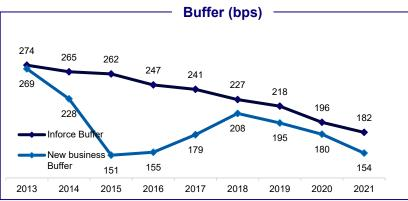
- ⇒ -8bps on the average technical rate
- ⇒ Accounting average technical rate stands at 0.36% at BoY22



### Still high buffers on savings and pensions







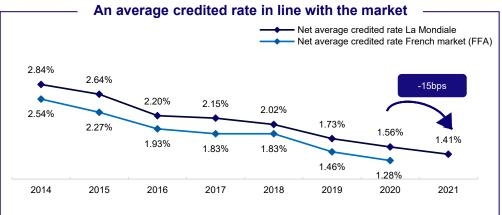
Market buffer (bps)	Inforce buffer	NB buffer		
SGAM	182	154		
CNP	175	79		
AXA	130	120		
Generali	170	144		
Groupama	140	170		



Focus La Mondiale

### Profit-sharing reserve (PSR): maintained above 4% of reserves





#### Target: stability over 4%

- ✓ Increase in the provision between 2020 and 2021 (€12m)
- ✓ €2.3bn PSR, representing 4.1% of total technical reserves

Profit-sharing drop by 15bps

The profit-sharing rate is still decreasing, along with the asset return rate drop.

✓ While keeping our PSR target above 4% of reserves



Focus La Mondiale

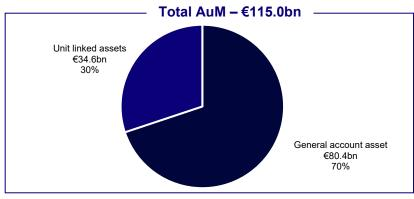
(\*) FFA estimate pending final ACPR data

### **Table of contents**

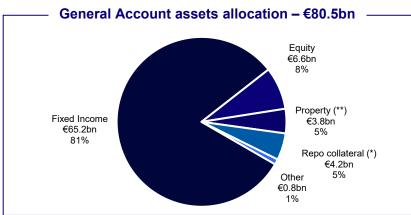
- 1. Profitable growth & strong performance
- 2. Prudent investment strategy
- 3. Robust solvency position & capital management
- 4. Appendix

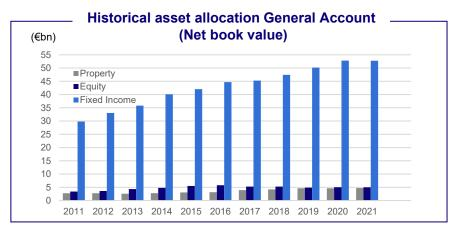


### Stable asset allocation in line with liabilities profile



- ✓ AuM growth: +1.4%
- ✓ Risk monitoring increased in the current environment





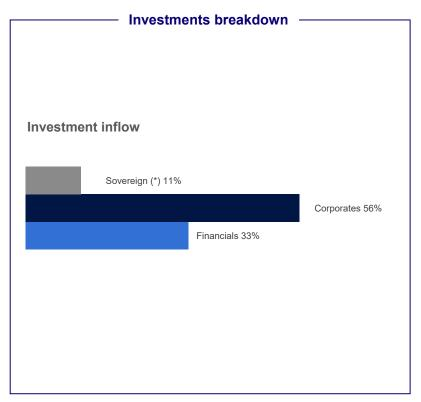


Focus La Mondiale Group

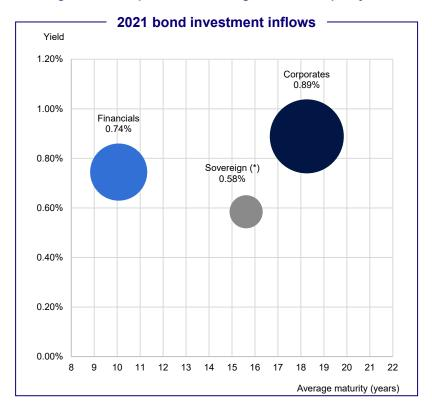
(\*) Sale and repurchase agreement (\*\*) IFRS figures – total value: €5.6bn

### FY 2021 fixed income cash flows

Average investment rate on new bonds portfolio: 0.86%



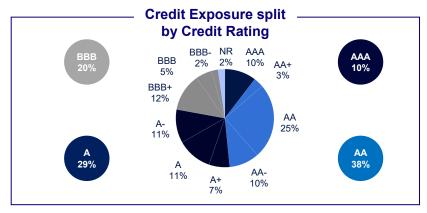
#### Steering towards Corporates - No change in the credit policy

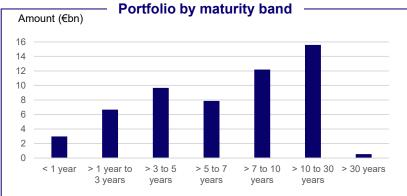




(\*) including Supra / Agencies Focus La Mondiale

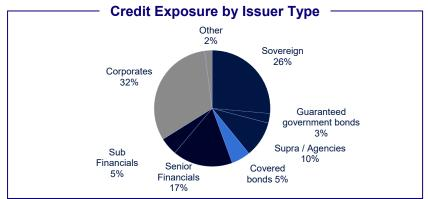
#### Fixed income allocation





#### Total fixed income exposure is at €65.2bn

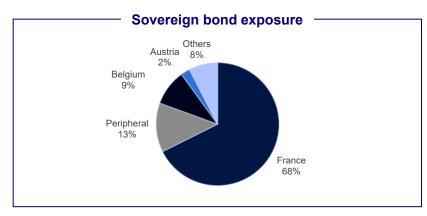
- Limited exposure to risky investments, 20% of the investments currently rated BBB, no high yield exposure
- No floating rate bond
- Duration / sensitivity of portfolio (7.6) in line with liabilities sensitivity, much lower than their duration (13.8) due to crediting rate policy
- Sovereign and sovereign-like exposure accounts for 39% of total fixed income exposure





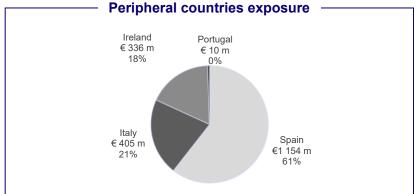
Focus La Mondiale

### Fixed income allocation – Sovereign exposure



#### Total Sovereign exposure is at €14.7bn

Sovereign exposure accounts for 26% of total fixed income exposure



#### Total Sovereign exposure on Peripheral countries is at €1.9bn

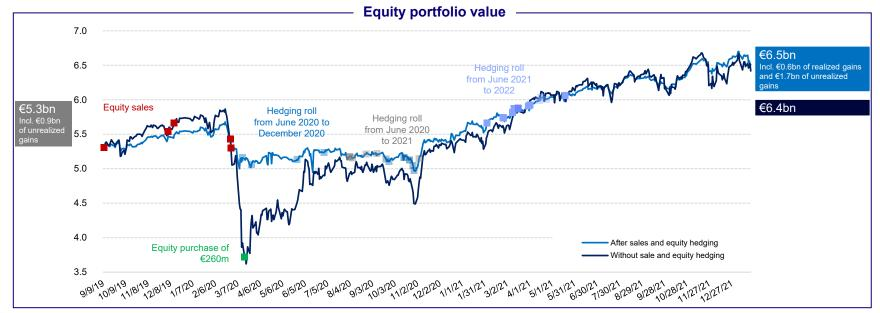
- Peripheral countries exposure represents 13% of the sovereign bucket and only 2% of overall total investments
- High level of unrealized gains (€247m) allowing credit shock absorption



Focus La Mondiale

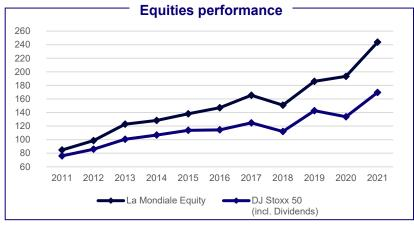
# The equity hedging allows to keep active management of underlying equities portfolio

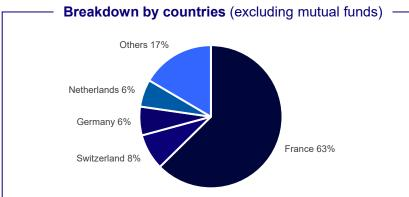
- The strike of the hedge has been lowered to 2800 points on the Eurostoxx 50 to benefit from the market rebound in a post Covid context
- In order to take advantage from the rise of interest rates, cyclical and financial stocks have been favored at the expense of defensive stocks
- The hedging strategy allowed an 8pts gain on solvency ratio





### **Equity allocation**





#### **Equities exposure: €6.6bn** (including €1.6bn through mutual funds)

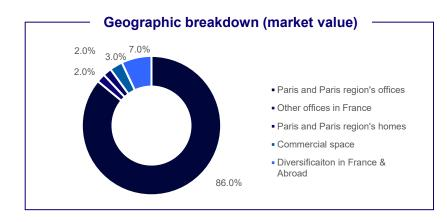
- FY 2021 performance at +26.1%, after +3.9% in 2020 and +23.3% in 2019
- A well diversified equity portfolio by geography and sector
- Focus on large liquid equity stocks traded on the main exchange markets
- All FX exposures are fully hedged

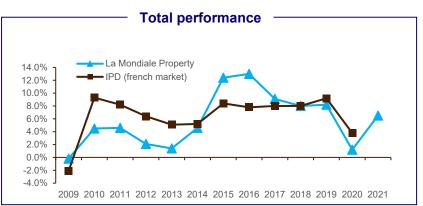




Focus La Mondiale

### Property allocation





IPD = Investment Property Databank

#### Total Property exposure is at €3.7bn (fair value: €5.6bn).

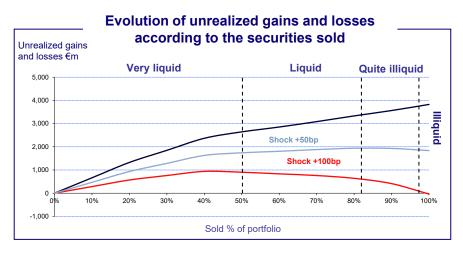
La Mondiale property assets represent 694,000 sq.m. and are mainly offices located in the center or Western Paris, i.e. only Prime Real Estate.

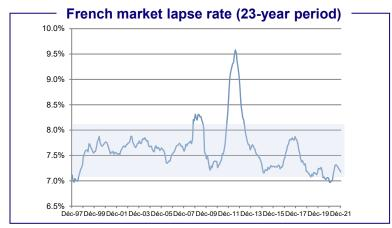
Solid rental market, especially on all recently delivered surfaces, prompting a good vacancy rate of c.16.1 %.

Average revenue: €461/m<sup>2</sup>



### **Exceptional liquidity**



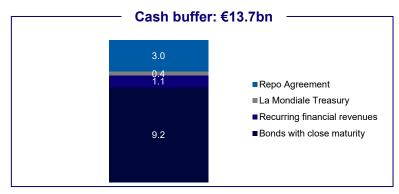


#### **S&P** analysis

#### **Liquidity: Exceptional**

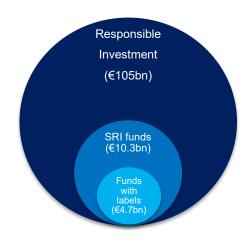
"AG2R LM has exceptional liquidity, as it has sustained highly liquid assets, and positive net inflows. The group's pension business, which cannot be easily surrendered, is positive for its liquidity, in our view. Should any cash needs arise, we think that AG2R LM's highly marketable investment assets could provide liquidity."

Extract of detailed analysis - October 4, 2021





### A responsible investment policy of the assets managed<sup>(\*)</sup> by the Group







The responsible investment strategy consists of integrating Environmental, Social and Governance (ESG) criteria into the management of all assets managed by AG2R LA MONDIALE.

#### Commitments:

- ESG criteria in asset management
- Principles and Objectives for Responsible Investment
- Signature of the UN PRI
- Exclusion policies for specific weapons, tobacco and coal



#### Reports:

Annual « Responsible Investment Report »

#### MONDIALE's SRI funds, which were created in the early 2000s and now represent €10bn. Commitments:

Selection of the best issuers in each sector (over 40% of issues excluded by a best-in class process)

The investment policy is particularly selective and discriminatory in managing AG2R LA

- Transparency Code
- Public label for 7 SRI funds

#### Reports:

- Annuel SRI report
- Annuel Portfolio Disclosure, detailed votes for equity funds



**All Portfolios:** 

Responsible

investment



\*) including asset management on behalf of public pension scheme

27

### Responsible investment public commitments and key figures



#### Climate policy

All assets should be aligned with Paris agreement target of 1.5 C° by 2050. Portfolio temperature is permanently monitored and progress towards the target is supported by a gradual phasing-out of investment in coal and investing in renewable energies and energy saving.



#### No further investment in the tobacco industry

Portfolio investments in the tobacco industry went from €510m as of EoY2017 to €356m as of EoY2020, reducing the exposure by 17%



No purchase or holding of issuers involved in the production, marketing or storage of weapons prohibited by international conventions ratified by France (i.e., anti-personnel mines, cluster munitions, biological weapons and chemical weapons)



### **Table of contents**

- 1. Profitable growth & strong performance
- Prudent investment strategy
- 3. Robust solvency position & capital management
- 4. Appendix



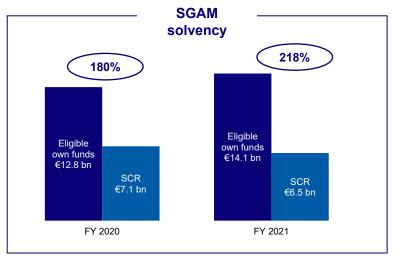
### Capital management: key indicators

	Framework	FY 2020	FY 2021	
Solvency ratio	> 175%	180%	218%	<ul> <li>Capital surplus of €7.6bn</li> <li>Positive market impacts</li> <li>Successful individual pension transformation</li> </ul>
Financial leverage	< 40%	33%	33%	■ Leverage between 20%-40%
Interest coverage	> 4	4.9	4.1	<ul> <li>FY 2020 interest coverage at 3.5 including Covid- 19 impact</li> <li>FY 2021 interest coverage in the range</li> </ul>

In addition, the residual issuance capacity under Solvency 2 is still significant at €2.4bn (€1.1bn in RT1, €1.4bn in T2, including €0.5bn of T3) – Details p.33



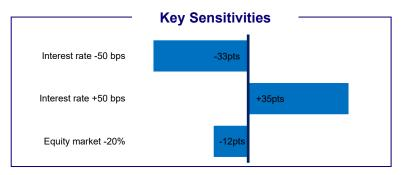
### Solvency position



Robust and comfortable solvency at 218%, with nearly €7.6 billion in excess margin

The solvency ratio increased by 38pts between FY 2020 and FY 2021 mainly due to :

- Financial market environment (especially rising interest rates) for +35pts
- +25pts impact through the individual pension transformation
- An inflation rise which costs 15pts
- Other negative effects (Domitys integration and transitional measures amortization)

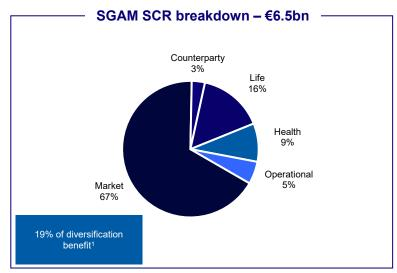


The transitional measure on technical provision represents 50pts of SGAM ratio. The measure has been agreed by the supervisor until 2032

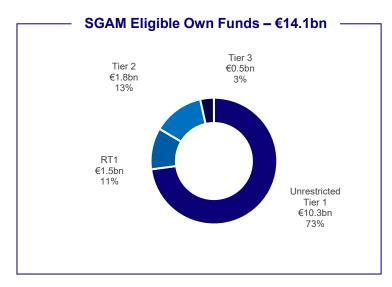
The issuer La Mondiale solvency ratio is at 262% (see details p.42)



### Solvency position



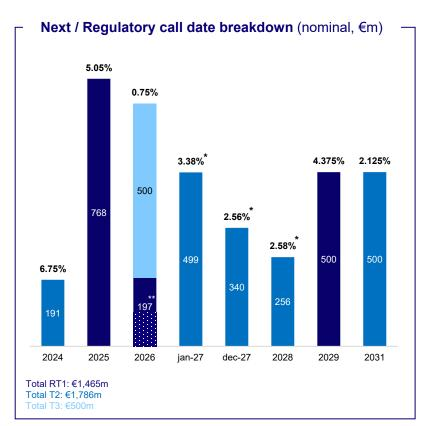
(1) Diversification benefit = (sum of net SCR excluding Operational risk SCR - net BSCR) / sum of net SCR excluding Operational risk SCR

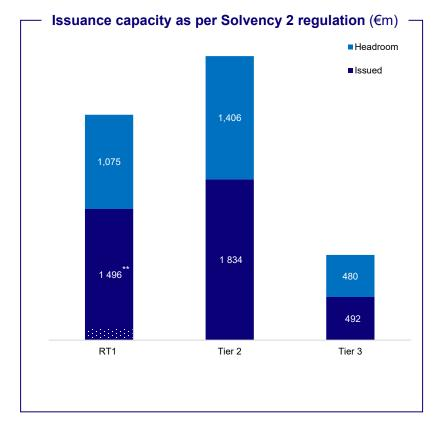


Eligible Own Funds mostly made of the hardest form of capital



### Significant financial flexibility left

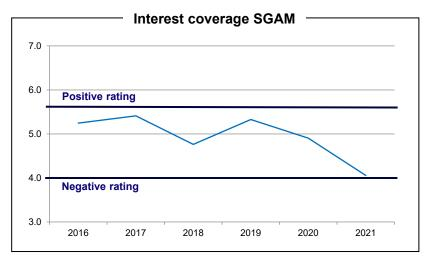


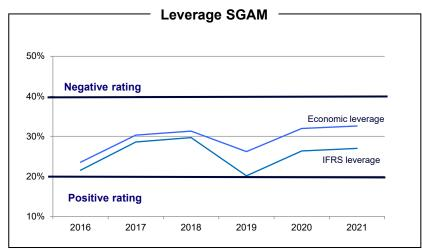




(\*) euro equivalent issuance rate, after hedging

### Interest coverage and Leverage, as of 12/31/2021





NB : IFRS leverage doesn't take into account €146m of Super Subordinated Debts and €500m of RT1

Interest coverage and leverage indicators remain in a highly satisfying range

Liability management of the 7.07 2013 PerpNC6 in April 2019 Issuance of the 4.375 PerpNC10 (RT1) in October 2019 Issuance of the 2.125 11Y Bullet (T2) in June 2020 Issuance of the 0.75 5.5Y Bullet (T3) in October 2020

### **Table of contents**

- 1. Profitable growth & strong performance
- 2. Prudent investment strategy
- 3. Robust solvency position & capital management
- 4. Appendix



### Executive summary (SGAM AG2R LA MONDIALE, as of 12/31/2021)

## Robust balance sheet and monitored solvency

#### **SGAM**

**€8.4bn** IFRS Equity capital (-0.5% / FY 2020)

218% Solvency ratio

#### La Mondiale

**€6.4bn** IFRS Equity capital

(+2% / FY 2020)

262% Solvency ratio

#### **Capital items**

€3.8bn Total amount of subordinated debt

€318m Total amount of mutual

certificates (unrestricted Tier 1)

### Diversified and steered business model

#### SGAM

€11.4bn Premiums (+22% / FY 2020)

48% Life & Savings 16% Pensions 20% Health

16% Protection

€101.8bn Liabilities

€273m Net income

#### La Mondiale

**€8.0bn** Premiums, 52%/48% UL¹/GA² mix above the French market:

FY 2021: 39%/61%

**€94.9bn** Liabilities, 36%/64% UL¹/GA² mix

above the French market

FY 2021: 27%/73%

€360m Net income

## Sound asset allocation & risk management (La Mondiale FY 2021)

**4.1%** High level of profit-sharing

of reserves reserve with €2.3bn

Around 20% of investments rated BBB+ or below (lower than the market)

# Complete and competitive player on the French market

2<sup>nd</sup> in Supplementary Pension

6th in Health Insurance

6<sup>th</sup> in Protection 10<sup>th</sup> in Savings

Top3 in Private Wealth Management

#### Rated A / stable outlook

Upgrade on March 25, 2021 by S&P, in an unusual environment

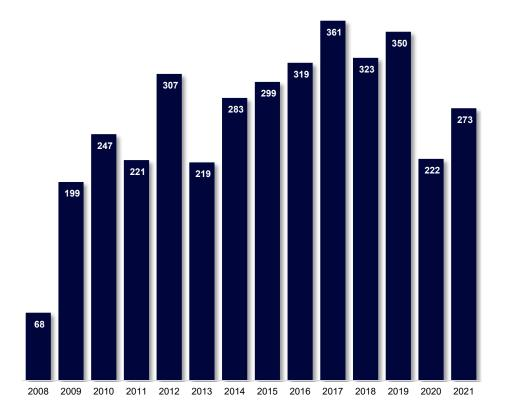


<sup>(1):</sup> Unit Linked are low capital need products

<sup>(2):</sup> General Account products are more capital intensive that Unit Linked ones

# SGAM: A robust net income, that supports the growth of own funds (IFRS, €m)

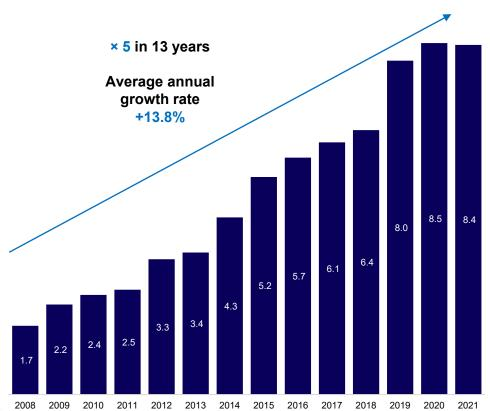
2021 net income (Group share) €273m





### SGAM: Equity capital

(IFRS, €bn, Group share)



2021 Equity capital (Group share)

€8.4bn (-0,5% / 2020)



### Overview of La Mondiale Balance sheet (consolidated, IFRS)

€m	FY 2019	FY 2020	FY 2021	%Change FY 2020/ FY 2021
TOTAL ASSETS	107,418	114,151	119,959	5.1%
Intangible assets	49	46	398	772.5%
ow. Goodwill	39	38	385	925.4%
Insurance investments	75,313	79,223	80,365	1.4%
Unit Linked investments	27,383	29,342	34,640	18.1%
Others assets	3,757	3,691	3,644	-1.3%
Cash and cash equivalent	917	1,849	911	-50.7%
€m	FY 2019	FY 2020	FY 2021	%Change FY 2020/ FY 2021
TOTAL LIABILITIES	107,418	114,151	119,959	5.1%
Equity Group Share	5,495	5,923	6,041	2.0%
Minority Interests	367	372	397	6.7%
Total Equity	5,862	6,295	6,438	2.3%
Financing debt	2,144	3,056	3,148	3.0%
Insurance and financial liabilities	91,711	95,624	99,722	4.3%
Other liabilities	7,700	9,176	10,651	16.1%

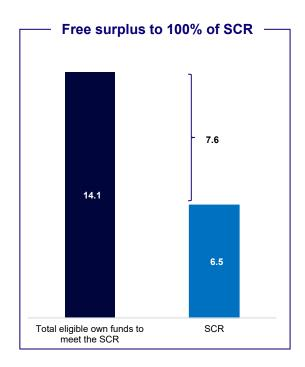


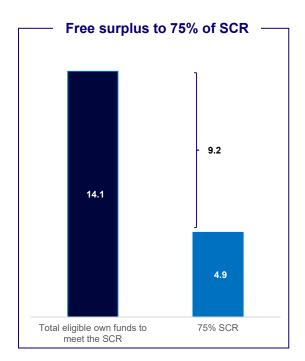
### Overview of La Mondiale P&L account (consolidated, IFRS)

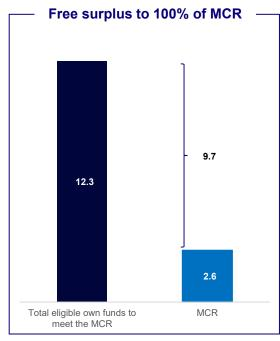
€m	FY 2019	FY 2020	FY 2021	%Change FY 2020/ FY 2021
Revenue	6,241	7,414	8,041	8.5%
Financial Products	2,594	2,480	2,667	7.5%
Others	3,921	939	2,981	217.6%
Current operating income	12,756	10,833	13,689	26.4%
Current operating expenses	-12,357	-10,465	-13,204	26.2%
Operating Income	400	369	485	31.4%
CONSOLIDATED NET RESULT	296	262	360	37.3%
o.w Group share	292	259	353	36.7%
o.w Minority Interest	4	4	7	



### Large buffers to principal write-down triggers – SGAM (€bn)

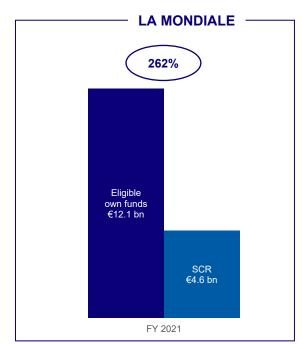


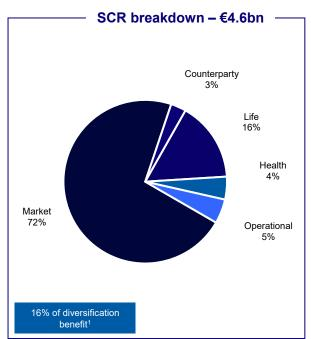


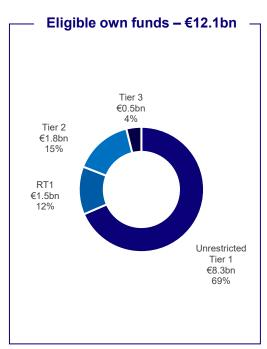




### LA MONDIALE: Solvency figures and SCR breakdown



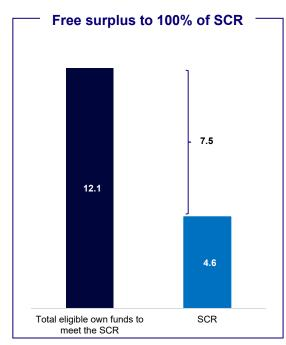


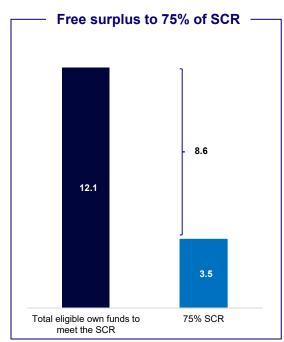


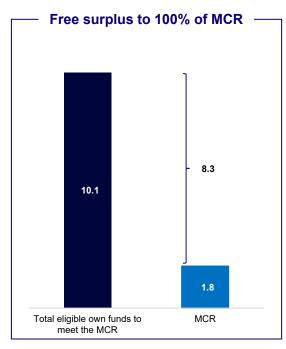
The amount of the transitional measure on technical provision is €2.6bn and represents 56pts of La Mondiale ratio. The measure has been agreed by the supervisor until 2032



### Large buffers to principal write-down triggers La Mondiale (€bn)







As of FY 2021, available distributable items amounted to €1.3bn



Distributable Items: (i) the retained earnings and the distributable reserves of the Issuer, calculated on an unconsolidated basis, as at the last calendar day of the then most recently ended financial year of the Issuer, plus (ii) the profit for the period (if any) of the Issuer, calculated on an unconsolidated basis, for the period from the Issuer's then latest financial year end to (but excluding) such Interest Payment Date; less (iii) the loss for the period (if any) of the Issuer, calculated on an unconsolidated basis, for the period from the Issuer's then latest financial year end to (but excluding) such Interest Payment Date, each as defined under national law, or in the articles of association of the Issuer.)

#### Contact details

André Renaudin Chief Executive Officer

**Bruno Angles** Chief Executive Officer as of May 1st, 2022

**David Simon Deputy Chief Executive Officer** (Finances, Investments, Risks) Luca De Dominicis Chief Financial & Risk Officer luca.dedominicis@ag2rlamondiale.fr

Jean-Louis Charles Chief Investment Officer jean-louis.charles@ag2rlamondiale.fr

Marie Deboosère **Investor Relations** marie.deboosere@ag2rlamondiale.fr

Investor Relations - Contact: infosfinancieres@ag2rlamondiale.fr

AG2R LA MONDIALE 14 - 16 Boulevard Malesherbes, 75008 Paris - France http://www.ag2rlamondiale.fr



### Disclaimer

Certain statements contained herein may be forward-looking statements including, but not limited to, statements that are predictions of or indicate future events, trends, plans or objectives.

Undue reliance should not be placed on such statements because, by their nature, they are subject to known and unknown risks and uncertainties and can be affected by other factors that could cause actual results and La Mondiale's plan and objectives to differ materially from those expressed or implied in the forward-looking statements.

La Mondiale undertakes no obligation to publicly update or revise any of these forward-looking statements, whether to reflect new information, future events or circumstances or otherwise.

Unless otherwise specified, financial statements are calculated in accordance with IFRS as adopted by the European Union. The IFRS figures are subject to the review by the statutory auditors, whose work is still in progress.

In the presentation, SGAM AG2R LA MONDIALE is called "SGAM" and is a French prudential insurance group.

